Latest Version: 12.0

Question: 1

HOTSPOT

To complete the sentence, select the appropriate option in the answer area.

Answer Area

A relational database is appropriate for scenarios that involve a high volume of



Answer:

A relational database is appropriate for scenarios that involve a high volume of

changes to relationships between entities geographically distributed writes transactional writes writes that have varying data structures

Explanation:

Disadvantages of non-relational databases include: Data Consistency — non-relational databases do not perform ACID transactions.

Note: Relational databases are optimized for writes. They are optimized for consistency and availability. Advantages of relational databases include simplicity, ease of data retrieval, data integrity, and flexibility.

Incorrect Answers:

Use a relational database when data that you work with is structured, and the structure is not subject to frequent changes.

Use Cloud storage (no relational database) for geographically distributed writes.

Reference:

https://towardsdatascience.com/choosing-the-right-database-c45cd3a28f77



HOTSPOT

To complete the sentence, select the appropriate option in the answer area.

An extract, load, and transform (ELT) process requires

a data pipeline that includes a transformation engine. a separate transformation engine. a target data store powerful enough to transform data. data that is fully processed before being loaded to the target data store.

Answer:

An extract, load, and transform (ELT) process requires data that is fully processed before being loaded to the target data store.

Question: 3

A bar chart showing year-to date sales by region is an example of which type of analytics?

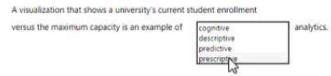
- A. descriptive
- B. diagnostic
- C. predictive
- D. prescriptive

Answer: B

Question: 4

HOTSPOT

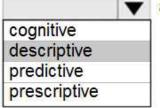
To complete the sentence, select the appropriate option in the answer area.





A visualization that shows a university's current student enrollment

versus the maximum capacity is an example of



analytics.

Explanation:

Generally speaking, data analytics comes in four types (Figure 1): Descriptive, to answer the

question: What's happening?

Diagnostic, to answer the question: Why's happening? Predictive, to answer the question: What will happen? Prescriptive, to answer the question: What actions should we take? Reference:

https://azure.microsoft.com/en-us/blog/answering-whats-happening-whys-happening-and-what-willhappen-with-iot-analytics/

Question: 5

DRAG DROP

Your company plans to load data from a customer relationship management (CRM) system to a data warehouse by using an extract load, and transform (ELT) process.

Where does data processing occur for each stage of the ELT process? To answer, drag the appropriate locations to the correct. Each location may be used once, or not at all, You may need to drag the split bar between panes or scroll to view content.

NOTE: Each correct selection is worth one point.

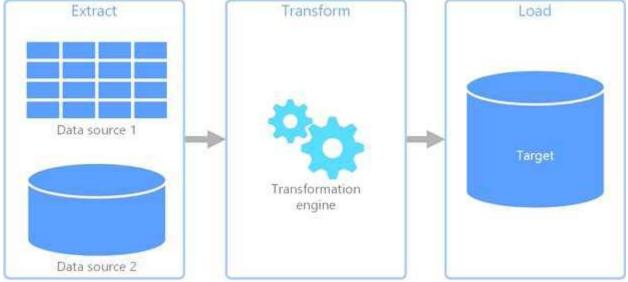
Locations		Answer Area		
An in-memory data integration tool	The CRM system	Edract	Location	
The data warehouse		Load:	Location	
	_	Transform:	Location	
		Answ	Answer:	
Eutre et.				
Extract:	The CRM system			
Load:	The data warehouse			
Transform:	An in-memory data integration tool	on		
	L			

Explanation: Box 1: The CRM system Data is extracted from the CRM system. Box 2: The data warehouse

Data is loaded to the data warehouse.

Box 3: An in-memory data integration tool

The data transformation that takes place usually involves various operations, such as filtering, sorting, aggregating, joining data, cleaning data, deduplicating, and validating data.



Reference:

https://docs.microsoft.com/en-us/azure/architecture/data-guide/relational-data/etl